WEE WAA HIGH SCHOOL LANDSCAPE CONCEPT DESIGN PACKAGE

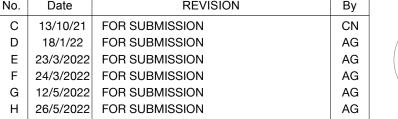
Sheet No.	Drawing Title	Revision	Date
LP01	COVER SHEET	Н	26/5/2022
LP02	SITE PLAN	Н	26/5/2022
LP03	CULTURAL LANDSCAPE	Н	26/5/2022
LP04	CENTRAL COURTYARD	Н	26/5/2022
LP05	OUTDOOR RECREATION SPACE	Н	26/5/2022
LP06	PLANTING SCHEDULE	Н	26/5/2022

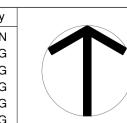
Studio 1, 88 Fern Street | PO Box 111 Phone (02) 4965 3500 Fax (02) 4965 3555





Manage-Design-Engineer & Lyall and Associates





FOR INFORMATION Wee Waa High School NSW Department of Education School Infrastructure NSW

Checked By:









DIAL BEFORE
YOU DIG
www.1100.com.au

NOTES: Architect:

1. DO NOT SCALE OFF DRAWINGS. FOLLOW WRITTEN DIMENSIONS. IF IN DOUBT OBTAIN WRITTEN ADVICE FROM THE SUPERINTENDENT.

2. VERIFY ALL DIMENSIONS ON SITE.

3. TO BE READ IN CONJUNCTION WITH THE SPECIFICATION.

4. READ IN CONJUNCTION WITH ALL ARCHITECTURAL, CIVIL, STRUCTURAL, HYDRAULIC, MECHANICAL AND ELECTRICAL ENGINEER'S DRAWINGS AND SPECIFICATIONS.

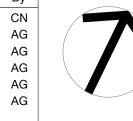
5. CONFIRM LOCATION OF ALL SERVICES ON SITE PRIOR TO EXCAVATION.

6. DRAWINGS TO BE PRINTED IN COLOUR ONLY

Architect:

Manage-Design-Engineer & Lyall and Associates

REVISION C 13/10/21 FOR SUBMISSION D 18/1/22 FOR SUBMISSION E 23/3/2022 FOR SUBMISSION F 24/3/2022 FOR SUBMISSION G 12/5/2022 FOR SUBMISSION H 26/5/2022 FOR SUBMISSION



North

FOR INFORMATION Wee Waa High School

Wee Waa NSW Department of Education School Infrastructure NSW

SITE PLAN	
SCALE: 1:750	Project No
ORIGINAL DRAWING AT A1.	Dannia a N

Checked By:

LEGEND

Site boundary

Asphalt road

Turf

Sportsfield

Yarning circle

Proposed fencing

Swale planting

Mass planting type 1

Casuarina cristata

Eucalyptus microtheca Coolabah

Ulmus parvifolia 'Todd' Todd Chinese Elm

Washingtonia filifera California Palm

Japanese Zelkova

Zelkova serrata 'Wireless'

Existing grassland to be retained

Existing trees to be retained and protected

Existing trees to be removed

due to proposed grading and building works

Concrete footpath

Covered ball courts

2049 Drawn By: LP02 CN





PARKING

NATURAL AND CULTURAL LANDSCAPE

ENTRY GATE

SCREEN PLANTING

FOOTBRIDGE

BIKE ENCLOSURE

YARNING AND STORY TELLING SPACE

SCREENED SERVICES

WSUD DRAINAGE AND FLOOD CHANNEL

WASHINGTONIA PALMS

BUS AND DROP OFF AREA

ENTRY PLAZA

PERIMETER SECURITY FENCE

EXISTING NEIGHBOURING FENCE

INTERNAL SECURITY FENCE

Site boundary Asphalt road Concrete footpath Turf Sportsfield Covered ball courts

Yarning circle

LEGEND

Proposed fencing

Swale planting

Existing grassland to be retained

Mass planting type 1

Existing trees to be retained and protected

Existing trees to be removed due to proposed grading and building works

Casuarina cristata

Eucalyptus microtheca Coolabah

Ulmus parvifolia 'Todd' Todd Chinese Elm

Washingtonia filifera California Palm

Zelkova serrata 'Wireless' Japanese Zelkova

www.moirla.com.au

Studio 1, 88 Fern Street | PO Box 111 Phone (02) 4965 3500 Fax (02) 4965 3555

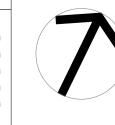
admin@moirla.com.au



NOTES: 1. DO NOT SCALE OFF DRAWINGS. FOLLOW WRITTEN DIMENSIONS. IF IN DOUBT OBTAIN WRITTEN ADVICE FROM THE SUPERINTENDENT.
2. VERIFY ALL DIMENSIONS ON SITE.
3. TO BE READ IN CONJUNCTION WITH THE SPECIFICATION.
4. READ IN CONJUNCTION WITH ALL ARCHITECTURAL, CIVIL, STRUCTURAL, HYDRAULIC, MECHANICAL AND ELECTRICAL ENGINEER'S DRAWINGS AND SPECIFICATIONS.
5. CONFIRM LOCATION OF ALL SERVICES ON SITE PRIOR TO EXCAVATION.
6. DRAWINGS TO BE PRINTED IN COLOUR ONLY

Manage-Design-Engineer & Lyall and Associates

No.	Date	REVISION	Ву	
С	13/10/21	FOR SUBMISSION	CN	
D	18/1/22	FOR SUBMISSION	AG	/
Ε	23/3/2022	FOR SUBMISSION	AG	(
F	24/3/2022	FOR SUBMISSION	AG	\
G	12/5/2022	FOR SUBMISSION	AG	
Н	26/5/2022	FOR SUBMISSION	AG	





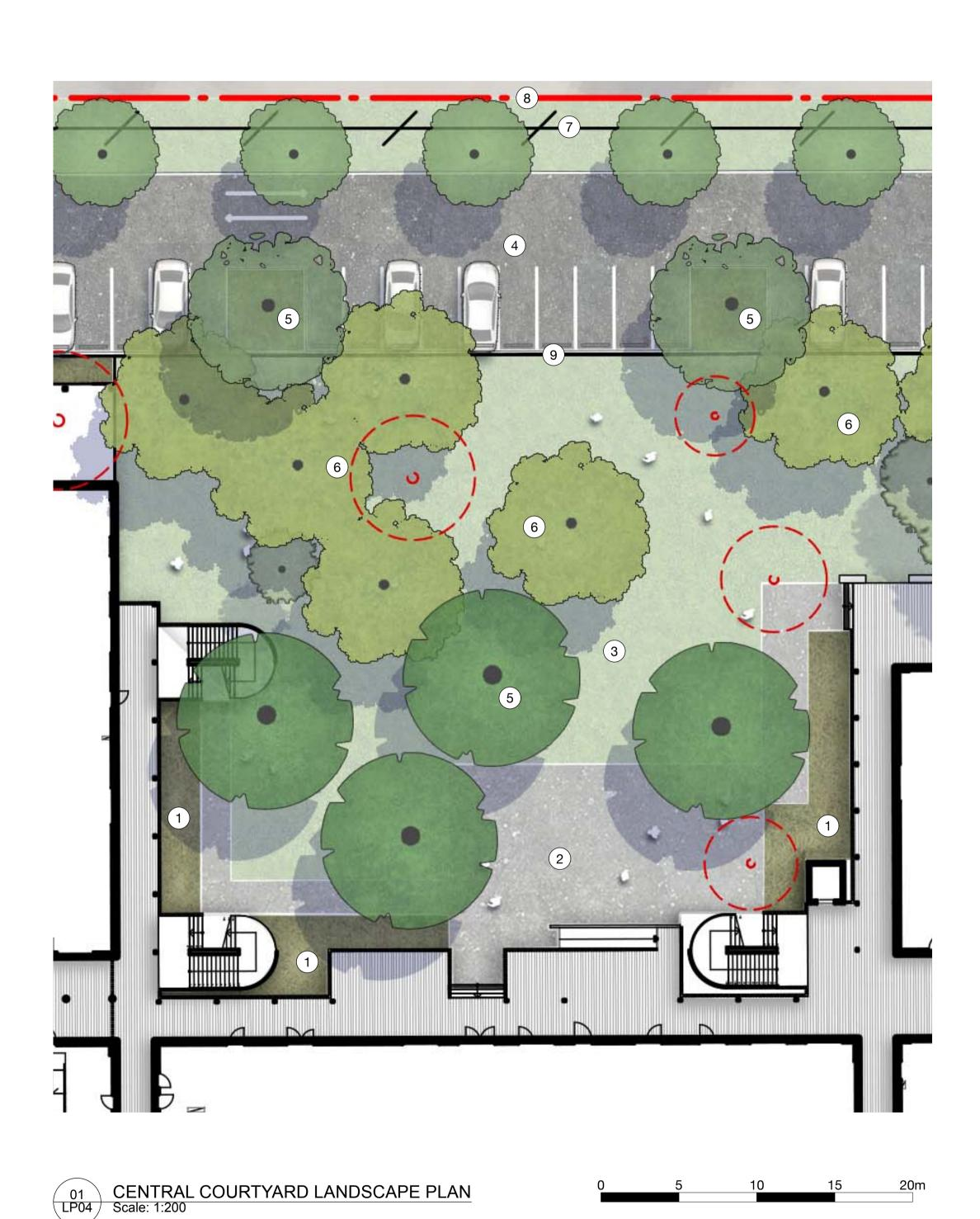
FOR INFORMATION Wee Waa High School

NSW Department of Education School Infrastructure NSW

Wee Waa

CULTURAL LANDSCAPE SCALE: 1:750 ORIGINAL DRAWING AT A1

LP03 Drawn By: Checked By:



PAVED COURTYARD

PLANTED AREA

OPEN TURF AREA

PARKING

DECIDUOUS TREES

NATIVE TREES

PERIMETER SECURITY FENCE

EXISTING NEIGHBOURING FENCE

INTERNAL SECURITY FENCE

Concrete footpath Turf Sportsfield Covered ball courts Yarning circle Swale planting Existing grassland to be retained Mass planting type 1 Existing trees to be retained and protected Existing trees to be removed due to proposed grading and building works Casuarina cristata *Eucalyptus microtheca* Coolabah Ulmus parvifolia 'Todd' Todd Chinese Elm

> Washingtonia filifera California Palm

Japanese Zelkova

Zelkova serrata 'Wireless'

Site boundary

Asphalt road

LEGEND

admin@moirla.com.au andscape architecture www.moirla.com.au

Studio 1, 88 Fern Street | PO Box 111 Phone (02) 4965 3500 Fax (02) 4965 3555



NOTES: Architect:

1. DO NOT SCALE OFF DRAWINGS. FOLLOW WRITTEN DIMENSIONS. IF IN DOUBT OBTAIN WRITTEN ADVICE FROM THE SUPERINTENDENT.

2. VERIFY ALL DIMENSIONS ON SITE.

3. TO BE READ IN CONJUNCTION WITH THE SPECIFICATION.

4. READ IN CONJUNCTION WITH ALL ARCHITECTURAL, CIVIL, STRUCTURAL, HYDRAULIC, MECHANICAL AND ELECTRICAL ENGINEER'S DRAWINGS AND SPECIFICATIONS.

5. CONFIRM LOCATION OF ALL SERVICES ON SITE PRIOR TO EXCAVATION.

6. DRAWINGS TO BE PRINTED IN COLOUR ONLY

Manage-Design-Engineer & Lyall and Associates

No.	Date	REVISION
С	13/10/21	FOR SUBMISSION
D	18/1/22	FOR SUBMISSION
Е	23/3/2022	FOR SUBMISSION
F	24/3/2022	FOR SUBMISSION
G	12/5/2022	FOR SUBMISSION
Н	26/5/2022	FOR SUBMISSION

CN AG AG AG AG AG

FOR INFORMATION Wee Waa High School

Wee Waa NSW Department of Education School Infrastructure NSW

CENTRA	AL COURTY	ARD
SCALE:	1:750	Project No.

2049 ORIGINAL DRAWING AT A1. LP04 Drawn By: CN Checked By:





FOOTBRIDGE

SHADE TREES

SHELTERED SEATING

PERIMETER SECURITY FENCE

EXISTING NEIGHBOURING FENCE

INTERNAL SECURITY FENCE

BALL COURT FENCE

ACCESS TO SPORTS FIELDS

OUTDOOR CLASSROOM SPACE

PAVED FORECOURT

SPORTS FIELDS

COVERED BALL COURTS

UNDERGROUND PIPE

LEGEND Site boundary Asphalt road Concrete footpath Turf Sportsfield Covered ball courts Yarning circle Proposed fencing Swale planting Existing grassland to be retained Mass planting type 1 Existing trees to be retained and protected Existing trees to be removed due to proposed grading and building works Casuarina cristata

Eucalyptus microtheca

Ulmus parvifolia 'Todd' Todd Chinese Elm

Washingtonia filifera California Palm

Japanese Zelkova

Zelkova serrata 'Wireless'

Coolabah

Studio 1, 88 Fern Street | PO Box 111 Phone (02) 4965 3500 Fax (02) 4965 3555 admin@moirla.com.au

www.moirla.com.au

DIAL BEFORE
YOU DIG
www.1100.com.au

NOTES: Architect:

1. DO NOT SCALE OFF DRAWINGS. FOLLOW WRITTEN DIMENSIONS. IF IN DOUBT OBTAIN WRITTEN ADVICE FROM THE SUPERINTENDENT.

2. VERIFY ALL DIMENSIONS ON SITE.

3. TO BE READ IN CONJUNCTION WITH THE SPECIFICATION.

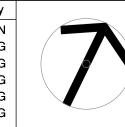
4. READ IN CONJUNCTION WITH ALL ARCHITECTURAL, CIVIL, STRUCTURAL, HYDRAULIC, MECHANICAL AND ELECTRICAL ENGINEER'S DRAWINGS AND SPECIFICATIONS.

5. CONFIRM LOCATION OF ALL SERVICES ON SITE PRIOR TO EXCAVATION.

6. DRAWINGS TO BE PRINTED IN COLOUR ONLY

Manage-Design-Engineer & Lyall and Associates

C 13/10/21 FOR SUBMISSION CN AG D 18/1/22 FOR SUBMISSION E 23/3/2022 FOR SUBMISSION AG AG AG F 24/3/2022 FOR SUBMISSION G 12/5/2022 FOR SUBMISSION H 26/5/2022 FOR SUBMISSION AG



FOR INFORMATION Wee Waa High School

Wee Waa

NSW Department of Education School Infrastructure NSW

OUTDOOR RECREATION SPACE

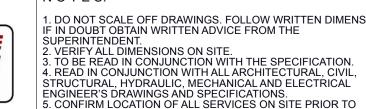
SCALE: 1:750 2049 ORIGINAL DRAWING AT A1 LP05 Drawn By: Checked By:

Planting Schedule

Code	Botanical Name	Common Name	Pot Size	Mature Height	Mature Width	Quantit
Trees						
CAS cri	Casuarina cristata	Belah	45 litre	10 - 15m	3.5 - 6m	42
EUC mic	Eucalyptus microtheca	Coolabah	45 litre	15 - 25m	6 - 10m	16
ULM tod	Ulmus parvifolia 'Todd'	Todd Chinese Elm	45 litre	8 - 10m	8 - 11m	10
WAS fil	Washingtonia filifera	California Palm	45 litre	12 - 18m	3 - 6m	3
ZEL ser	Zelkova serrata 'Wireless'	Japanese Zelkova	45 litre	14m	12m	7
MP1 Mass I	Planting - 4 per sqm					
ATR sem	Atriplex semibaccata	Australian Saltbush	Tubestock	0.3 - 0.45m	0.0 - 0.3m	25
DIA jes	Dianella caerulea 'Little Jess'	Blue Flax-lily	Tubestock	0.45 - 0.6m	0.3 - 0.6m	98
LOM flu	Lomandra fluviatilis 'Shara'	River Lomandra	Tubestock	0.45 - 0.6m	0.3 - 0.6m	25
MYO par	Myoporum parvifolium	Boobialla	Tubestock	0.45 - 0.6m	0.9 - 1.2m	98
RHA spi	Rhagodia spinescens	Thorney Saltbush	200mm	1.0 - 1.5m	1.0 - 2.0m	25
RHA sno	Rhaphiolepis 'Snow Maiden'	Indian Hawthorn	200mm	0.60 - 0.75m	0.3 - 0.6m	25
MP2 Swale	Planting - 4 per sqm					
BOL flu	Bolboschoenus fluviatilis	Stream Club-rush	Tubestock	0.75 - 0.9m	0.3 - 0.6m	12
CAR app	Carex appressa	Tall Sedge	Tubestock	0.8 - 1.0m	0.6 - 0.9m	12
ENT str	Entolasia stricta	Wiry Panic	Tubestock	0.75 - 0.90m	0.3 - 0.6m	12
JOY pal	Joycea pallida	Red Anther Wallaby Grass	Tubestock	0.9 - 1.5m	0.6 - 0.9m	12
JUN usi	Juncus usitatus	Common Rush	Tubestock	0.9 - 1.5m	0.6 - 0.9m	12







Architect:

C 13/10/21 FOR SUBMISSION
D 18/1/22 FOR SUBMISSION E 23/3/2022 FOR SUBMISSION F 24/3/2022 FOR SUBMISSION G 12/5/2022 FOR SUBMISSION H 26/5/2022 FOR SUBMISSION

CN AG

AG

AG

AG

AG

North

FOR INFORMATION Wee Waa High School Wee Waa

NSW Department of Education School Infrastructure NSW

Checked By: TB

PLANTI	NG SCHED	ULE	
SCALE:	AS SHOWN	Project No.	<u> </u>
ORIGINAL DRA	WING AT A1.	Drawing No.	Re
Drawn By: Checked By:	CN TB	LP06	H